
Installation Guidelines


Inexpensive Standoffs



Installation Tips



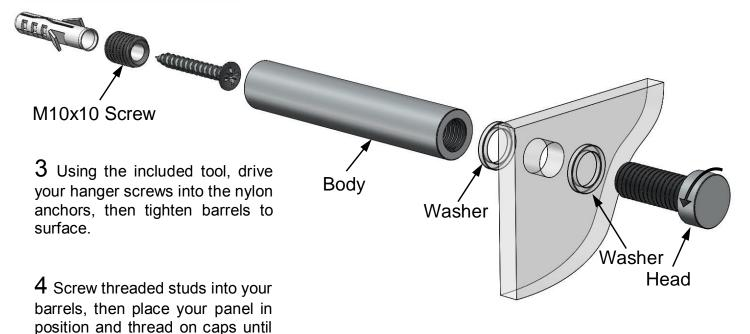
Always check the installation surface to ensure that the substrate will be strong enough to hold the weight of the panel. All installation must be done so with proper hardware and protective gears to ensure safety. It is important to check that parts are properly tightened at the end of each installation.



snug.

1 Use the holes in your material as a template to mark holes on your mounting surface.

2 Pre-drill 1/4" holes in your surface, then insert nylon anchors into the holes and tap them flush.



Address: Htm-Mbs 6420 Benjamin Rd, Tampa, FL. 33634



Phone: 1-813-938-6025 Fax: 1-813-425-9007 Mail: sales@mbs-standoffs